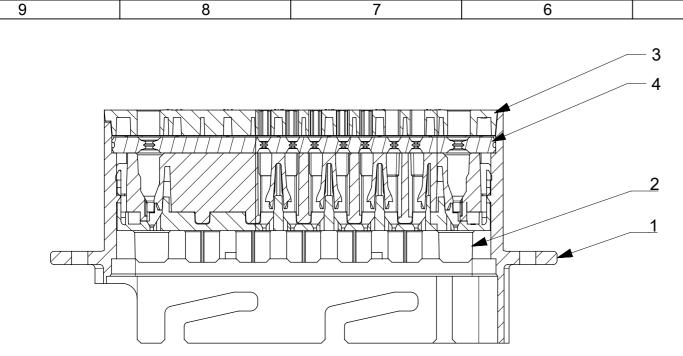


REVISION: F



SECTION M-M

E

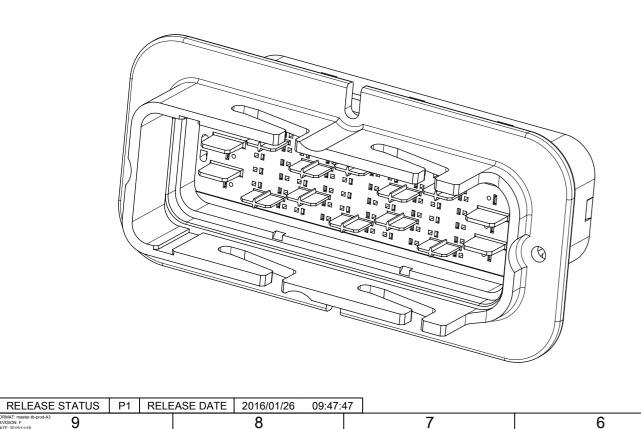
D

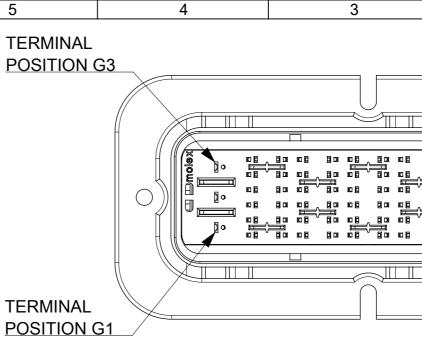
C

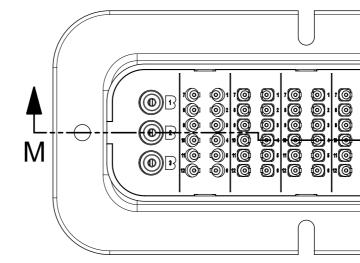
B

A

4	MALE BACK SEAL	1	RUST RED			
3	MALE REAR COVER	1	BLACK			
2	MALE FRONT COVER (TPA)	1	GREEN			
1	MALE HOUSING	1	BLACK			
No.	DESCRIPTION	QTY.	COLOUR			
BILL OF MATERIAL						



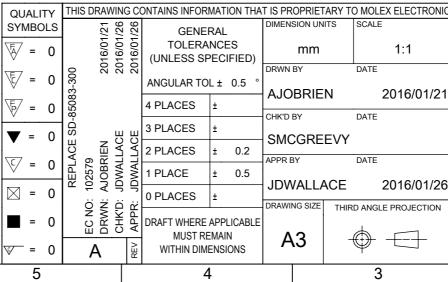




NOTES:

5

- 1. REFERENCE SHEET 1 FOR UNSPECIFIED NOTES AND D
- 2. MX150 BLADE TERMINALS PER SD-33000-001 TO BE US
- C, D AND E, CRIMPED WITH CABLE INSULATION OUTER 3. SRC BLADE TERMINALS PER 936420010 PSD MAY BE US
- B AND F, CRIMPED WITH 2.5mm² (13AWG) CABLE INSUL 2.7mm TO 3.0mm
- 4. MX150L BLADE TERMINALS PER SD-19431-00* TO BE US A AND G, CRIMPED WITH CABLE INSULATION OUTER D
- 5. MATES WITH: SRC 60+6AG POWER 2.5 RECEPTACLE HC PART NUMBER 850846025 PER 850840700 PSD



	2			1		
			ERMII <u>OSITI</u>	NAL <u>ON A3</u>	E	
		-	ERMI 2OSIT	NAL ION A1	D	
			l		С	
	DIMENSIONS ED WITH THIS ASSEMBLY IN CAVITIES DIAMETER IN THE RANGE 1.5mm TO 2.7mm SED WITH THIS ASSEMBLY IN CAVITIES ATION OUTER DIAMETER IN THE RANGE SED WITH THIS ASSEMBLY IN CAVITIES DIAMETER IN THE RANGE 3.0mm TO 5.0mm DUSING ASSEMBLY					
1	SRC MALE 60+6AG ASSY/ 60+6AG WITH 2.5MM ²					
PRODUCT CUSTOMER DRAWING SERIES MATERIAL NUMBER CUSTOMER 85083 SEE NOTES GENERAL MARKET DOCUMENT NUMBER DOC TYPE DOC PART SHEET NUMBER				ERAL MARKET	A	
	850830300 P	SD	000	2 OF 2		