

**Micro Commercial Components** 



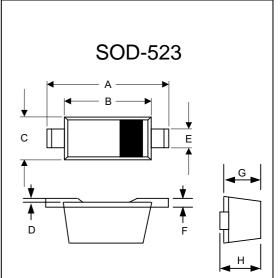
**Micro Commercial Components** 20736 Marilla Street Chatsworth CA 91311 Phone:(818) 701-4933 (818) 701-4939 Fax:

### **Features**

- Epoxy meets UL 94 V-0 flammability rating
- Moisture Sensitivity Level 1
- High Reliability
- Low Reverse Current and Low Forward Voltage.
- Small Surface Mount Type
- Marking :C
- Lead Free Finish/RoHS Compliant("P" Suffix
- designates RoHS Compliant. See ordering information) Halogen free available upon request by adding suffix "-HF"

### **Maximum Ratings**

Symbol	Rating	Rating	Unit
V <sub>R</sub>	DC Reverse Voltage	30	V
lo	Mean Rectifying Current	200	mA
I <sub>FSM</sub>	Peak Forward Surge Current*	1	Α
TJ	Junction Temperature	125	°C
T <sub>STG</sub>	Storage Temperature	-40 to +125	°C



DIMENSIONS

MIN

1.50

1.10

0.01

0.25

0.08

0.50

0.51

ММ

MAX

1.70

1.30

0.85

0.07

0.35

0.15

0.70

0.77

INCHES

MAX

.067

.051 .033

.003

.014

.006

.028

.031

MIN

.059

.043

.030

.001

.010

.003

.020

.020

DIM

Α B

D

F

G н

### Electrical Characteristics @ 25°C Unless Otherwise Specified

Symbol	Parameter	Min	Тур	Max	Units

$V_{F}$	Forward Voltage (I <sub>F</sub> =200mAdc)	 	0.5	Vdc
I <sub>R</sub>	Reverse Current (V <sub>R</sub> =10Vdc)	 	30	µAdc

## www.mccsemi.com

#### **Revision:** C

### 2013/01/01

NOTE

### **RB521S-30**

200 mA

**Schottky Barrier Diode** 

**30 Volts** 

## **RB521S-30**

•Electrical characteristic curves (Ta=25°C)

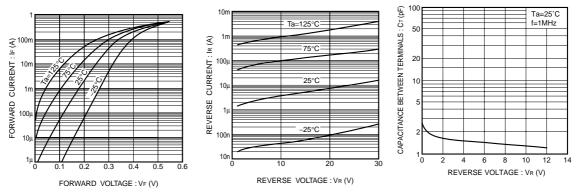


Fig. 2 Reverse characteristics

Fig. 3 Capacitance between terminals characteristics

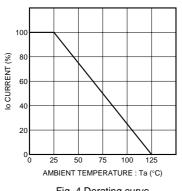


Fig. 1 Forward characteristics

Fig. 4 Derating curve (mounting on glass epoxy PCBs)

# www.mccsemi.com





### **Ordering Information :**

Device	Packing
Part Number-TP	Tape&Reel: 8Kpcs/Reel

Note : Adding "-HF" suffix for halogen free, eg. Part Number-TP-HF

#### **\*\*\*IMPORTANT NOTICE\*\*\***

*Micro Commercial Components Corp.* reserves the right to make changes without further notice to any product herein to make corrections, modifications, enhancements, improvements, or other changes. *Micro Commercial Components Corp*. does not assume any liability arising out of the application or use of any product described herein; neither does it convey any license under its patent rights, nor the rights of others. The user of products in such applications shall assume all risks of such use and will agree to hold *Micro Commercial Components Corp*. and all the companies whose products are represented on our website, harmless against all damages.

#### \*\*\*LIFE SUPPORT\*\*\*

MCC's products are not authorized for use as critical components in life support devices or systems without the express written approval of Micro Commercial Components Corporation.

### \*\*\*CUSTOMER AWARENESS\*\*\*

Counterfeiting of semiconductor parts is a growing problem in the industry. Micro Commercial Components (MCC) is taking strong measures to protect ourselves and our customers from the proliferation of counterfeit parts. MCC strongly encourages customers to purchase MCC parts either directly from MCC or from Authorized MCC Distributors who are listed by country on our web page cited below. Products customers buy either from MCC directly or from Authorized MCC Distributors are genuine parts, have full traceability, meet MCC's quality standards for handling and storage. **MCC will not provide any warranty coverage or other assistance for parts bought from Unauthorized Sources.** MCC is committed to combat this global problem and encourage our customers to do their part in stopping this practice by buying direct or from authorized distributors.

# www.mccsemi.com