



Micro Commercial Components 21201 Itasca Street Chatsworth CA 91311

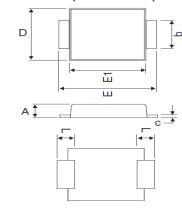
Phone: (818) 701-4933 (818) 701-4939 Fax:

US2AFL THRU US2MFL

2 Amp Ultra Fast Rectifier

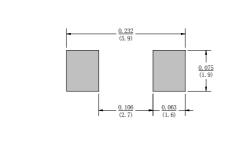
50 to 1000 Volts

DO-221AC (SMA-FL)



DIMENSIONS							
	INCHI	INCHES MM		IM			
DIM	MIN	MAX	MIN	MAX	NOTE		
Α	.035	.047	0.90	1.20			
Ь	.049	.065	1.25	1.65			
O	.004	.016	0.10	0.40			
D	.089	.116	2.25	2.95			
Ш	.173	.220	4.40	5.60			
E1	.126	.181	3.20	4.60			
Ĺ	.028	.059	0.70	1.50			

SUGGESTED SOLDER PAD LAYOUT



Features

- Halogen free available upon request by adding suffix "-HF" Lead Free Finish/RoHS Compliant(Note 1) ("P" Suffix designates RoHS Compliant. See ordering information)
- Glass Passivated Chip
- Ultra Fast Switching For High Efficiency
- For Surface Mounted Applications
- Low Forward Voltage Drop And High Current Capability
- Low Reverse Leakage Current
- Epoxy meets UL 94 V-0 flammability rating
- Moisture Sensitivity Level 1

Maximum Ratings

- Operating Temperature: -50°C to +150°C
- Storage Temperature: -55°C to +150°C
- Maximum Thermal Resistance; 20 °C/W Junction To Lead

MCC	Device	Maximum	Maximum	Maximum
Catalog	Marking	Recurrent	RMS	DC
Number		Peak Reverse	Voltage	Blocking
		Voltage		Voltage
US2AFL	US2A	50V	35V	50V
US2BFL	US2B	100V	70V	100V
US2CFL	US2C	150V	105V	150V
US2DFL	US2D	200V	140V	200V
US2GFL	US2G	400V	280V	400V
US2JFL	US2J	600V	420V	600V
US2KFL	US2K	800V	560V	800V
US2MFL	US2M	1000V	700V	1000V

Electrical Characteristics @ 25°C Unless Otherwise Specified

Average Forward	$I_{F(AV)}$	2.0A	T _L = 110°C
Current			
Peak Forward Surge	I_{FSM}	50A	8.3ms, half sine
Current			
Maximum			
Instantaneous			
Forward Voltage			
US2AFL-2DFL	V_{F}	1.0V	$I_{FM} = 1.0A;$
US2GFL		1.4V	T」= 25°C
US2JFL-2MFL		1.7V	-
Maximum DC			
Reverse Current At	I_R	5µA	T _J = 25°C
Rated DC Blocking		350µA	T _J = 125°C
Voltage			11 120 0
Maximum Reverse			
Recovery Time	-	50ns	
US2AFL-US2GFL	T_{rr}	75ns	$I_F=0.5A, I_R=1.0A,$
US2JFL~US2MFL			I _{rr} =0.25A
Typical Junction			
Capacitance			
	Сл	28pF	Measured at
			1.0MHz, V _R =4.0V

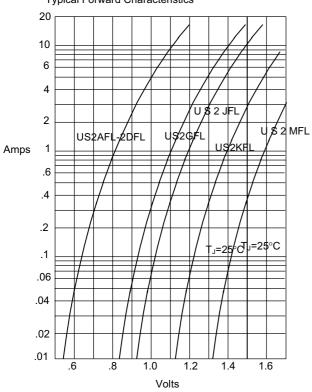
^{*}Pulse test: Pulse width 300 sec, Duty cycle 1%

Notes: 1. High Temperature Solder Exemption Applied, see EU Directive Annex Notes 7.

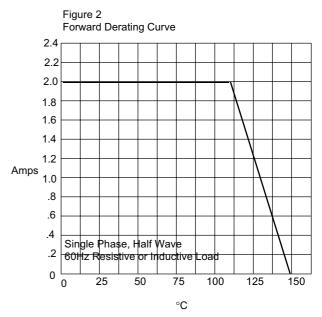


US2AFL thru US2MFL

Figure 1
Typical Forward Characteristics

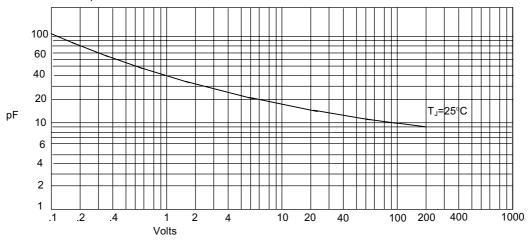


Instantaneous Forward Current - Amperesversus Instantaneous Forward Voltage - Volts



Average Forward Rectified Current - Amperes*versus* Lead Temperature -°C

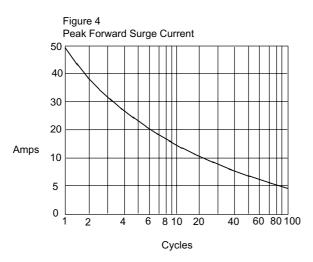




Junction Capacitance - pF*versus* Reverse Voltage - Volts

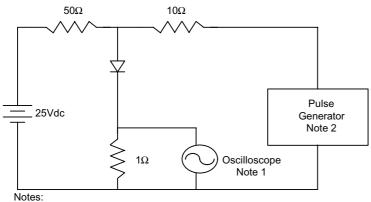


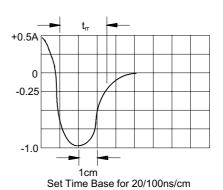
US2AFL thru US2MFL



Peak Forward Surge Current - Amperesversus Number Of Cycles At 60Hz - Cycles

Figure 6
Reverse Recovery Time Characteristic And Test Circuit Diagram





- 1. Rise Time = 7ns max.
- Input impedance = 1 megohm, 22pF
- 2. Rise Time = 10ns max.
- Source impedance = 50 ohms
- 3. Resistors are non-inductive



Ordering Information:

Device	Packing
Part Number-TP	Tape&Reel: 10Kpcs/Reel

Note: Adding "-HF" suffix for halogen free, eg. Part Number-TP-HF

IMPORTANT NOTICE

Micro Commercial Components Corp. reserves the right to make changes without further notice to any product herein to make corrections, modifications, enhancements, improvements, or other changes. **Micro Commercial Components Corp.** does not assume any liability arising out of the application or use of any product described herein; neither does it convey any license under its patent rights, nor the rights of others. The user of products in such applications shall assume all risks of such use and will agree to hold **Micro Commercial Components Corp.** and all the companies whose products are represented on our website, harmless against all damages.

LIFE SUPPORT

MCC's products are not authorized for use as critical components in life support devices or systems without the express written approval of Micro Commercial Components Corporation.

CUSTOMER AWARENESS

Counterfeiting of semiconductor parts is a growing problem in the industry. Micro Commercial Components (MCC) is taking strong measures to protect ourselves and our customers from the proliferation of counterfeit parts. MCC strongly encourages customers to purchase MCC parts either directly from MCC or from Authorized MCC Distributors who are listed by country on our web page cited below. Products customers buy either from MCC directly or from Authorized MCC Distributors are genuine parts, have full traceability, meet MCC's quality standards for handling and storage. MCC will not provide any warranty coverage or other assistance for parts bought from Unauthorized Sources. MCC is committed to combat this global problem and encourage our customers to do their part in stopping this practice by buying direct or from authorized distributors.