

1.6x0.8x0.5mm BI-COLOR SURFACE MOUNT **LED**

Part Number: APHB1608SGEC

Super Bright Green High Efficiency Red

Features

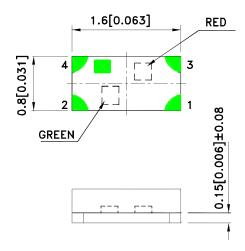
- 1.6mmX0.8mm SMT LED, 0.5mm thickness.
- Compatible with reflow soldering.
- Available in various color combination.
- Package: 2000pcs / reel .
- Moisture sensitivity level : level 3.
- Tinned pads for improved solderability.
- RoHS compliant.

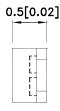
Description

The Super Bright Green source color devices are made with Gallium Phosphide Green Light Emitting Diode.

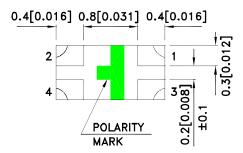
The High Efficiency Red source color devices are made with Gallium Arsenide Phosphide on Gallium Phosphide Orange Light Emitting Diode.

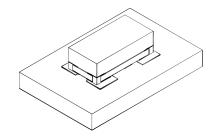
Package Dimensions















- 1. All dimensions are in millimeters (inches).
- 2. Tolerance is ±0.15(0.006") unless otherwise noted.
- 3. The specifications, characteristics and technical data described in the datasheet are subject to change without prior notice. 4. The device has a single mounting surface. The device must be mounted according to the specifications.

SPEC NO: DSAK7899 **REV NO: V.7A** DATE: MAR/04/2013 PAGE: 1 OF 6 APPROVED: WYNEC CHECKED: Allen Liu DRAWN: F.Cui ERP: 1203011314

Selection Guide

Part No.	Dice	Lens Type	lv (mcd) [2] @ 20mA		Viewing Angle [1]
		,	Min.	Тур.	201/2
APHB1608SGEC	Super Bright Green (GaP)	Water Clear	5	15	- 130°
			*5	*15	
	High Efficiency Red (GaAsP/GaP)		7	15	
			*5	*12	

Notes:

- 1. θ 1/2 is the angle from optical centerline where the luminous intensity is 1/2 of the optical peak value.

Electrical / Optical Characteristics at TA=25°C

Symbol	Parameter	Device	Тур.	Max.	Units	Test Conditions	
λpeak	Peak Wavelength	Super Bright Green High Efficiency Red	565 627		nm	nm IF=20mA	
λD [1]	Dominant Wavelength	Super Bright Green High Efficiency Red	568 617		nm	IF=20mA	
Δλ1/2	Spectral Line Half-width	Super Bright Green High Efficiency Red	30 45		nm	IF=20mA	
С	Capacitance	Super Bright Green High Efficiency Red	15 15		pF	VF=0V;f=1MHz	
VF [2]	Forward Voltage	Super Bright Green High Efficiency Red	2.2 2	2.5 2.5	V	IF=20mA	
lr	Reverse Current	Super Bright Green High Efficiency Red		10 10	uA	V _R = 5V	

Notes:

- 1.Wavelength: +/-1nm.
- Forward Voltage: +/-0.1V.
 Wavelength value is traceable to the CIE127-2007 compliant national standards.

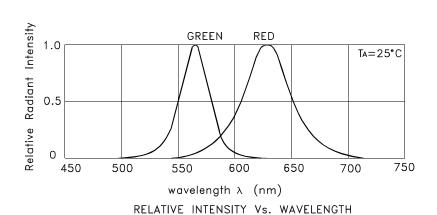
Absolute Maximum Ratings at TA=25°C

Parameter	Super Bright Green	High Efficiency Red	Units		
Power dissipation	62.5	75	mW		
DC Forward Current	25	30	mA		
Peak Forward Current [1]	140	160	mA		
Reverse Voltage		V			
Operating Temperature	-40°C To +85°C				
Storage Temperature	-40°C To +85°C				

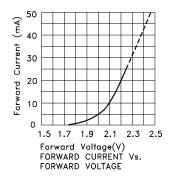
1. 1/10 Duty Cycle, 0.1ms Pulse Width.

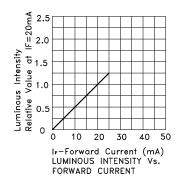
DATE: MAR/04/2013 SPEC NO: DSAK7899 **REV NO: V.7A** PAGE: 2 OF 6 APPROVED: WYNEC **CHECKED: Allen Liu** DRAWN: F.Cui ERP: 1203011314

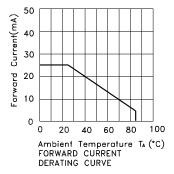
^{2.} Luminous intensity/ luminous Flux: +/-15%.
*Luminous intensity value is traceable to the CIE127-2007 compliant national standards.

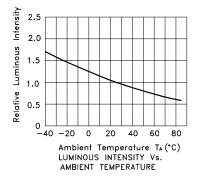


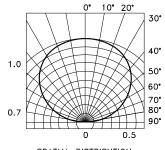
APHB1608SGEC Super Bright Green







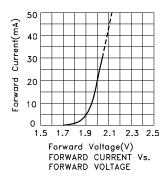


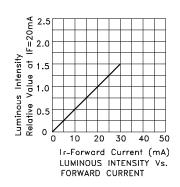


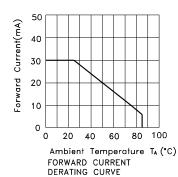
SPATIAL DISTRIBUTION

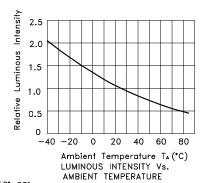
SPEC NO: DSAK7899 REV NO: V.7A DATE: MAR/04/2013 PAGE: 3 OF 6
APPROVED: WYNEC CHECKED: Allen Liu DRAWN: F.Cui ERP: 1203011314

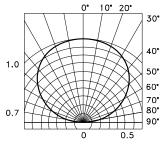
High Efficiency Red











SPATIAL DISTRIBUTION

SPEC NO: DSAK7899 REV NO: V.7A DATE: MAR/04/2013 PAGE: 4 OF 6
APPROVED: WYNEC CHECKED: Allen Liu DRAWN: F.Cui ERP: 1203011314

APHB1608SGEC

Reflow soldering is recommended and the soldering profile is shown below. Other soldering methods are not recommended as they might cause damage to the product.

Reflow Soldering Profile For Lead-free SMT Process.



- NOTES:

 1.We recommend the reflow temperature 245°C(+/-5°C). The maximum soldering temperature should be limited to 260°C.

 2.Don't cause stress to the epoxy resin while it is exposed to high temperature.

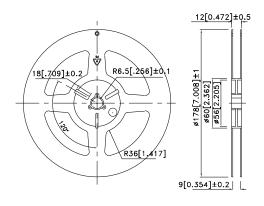
 3.Number of reflow process shall be 2 times or less.

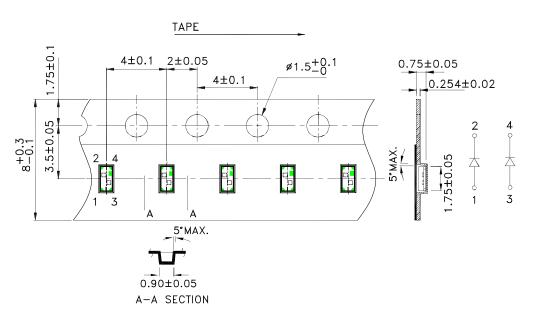
Recommended Soldering Pattern (Units: mm; Tolerance: ± 0.1)

1.7 0.5 0.5 4.0 4.0

Tape Dimensions (Units: mm)

Reel Dimension





SPEC NO: DSAK7899 APPROVED: WYNEC

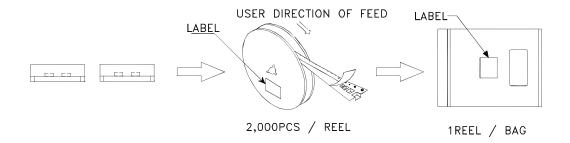
REV NO: V.7A CHECKED: Allen Liu

DATE: MAR/04/2013 DRAWN: F.Cui

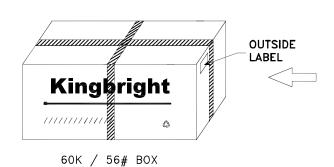
PAGE: 5 OF 6 ERP: 1203011314

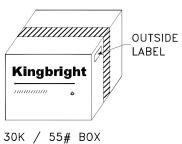
PACKING & LABEL SPECIFICATIONS

APHB1608SGEC









All design applications should refer to Kingbright application notes available at $\underline{\text{http://www.KingbrightUSA.com/ApplicationNotes}}$

SPEC NO: DSAK7899 APPROVED: WYNEC REV NO: V.7A CHECKED: Allen Liu DATE: MAR/04/2013 DRAWN: F.Cui PAGE: 6 OF 6 ERP: 1203011314